

A35218								
base number	LED	Color	Finishes	Finishes	Finishes (Circle)	Ceiling	Reflector	

PROJECT		
TYPE		
SPECIFIER		
QUANTITY		
DATE		

1.To build a product code in a	ur configurato	r select the sp	ecify button on
the base model # product pag	<i>je</i>		

2. To build a manual product code on this datasheet choose from the options listed below in blue font and add the suffix to the base model #

GENERAL
Series: Bioniq
Subseries: Bioniq Square Deep
Brand: Prolicht
Division: Architectural
Mounting Type: Trimless
Mounting Location: Ceiling
Subcategory: Downlight
PHYSICAL

Shape: Square

Diameter (mm): 95
Diameter (in): 3 ³ / ₄
Length (mm): 106
Length (in): 4 ³ / ₁₆
Width (mm): 106
Width (in): 4 ³ / ₁₆
Depth (mm): 150
Depth (in): $5\frac{7}{8}$

Ceiling Thickness (mm): 10 / 12.5 / 15 / 25

Ceiling Thickness (in): 3/8 or 1/2 or 9/16 or 1 Min. Recessing Depth (mm): 170 Min. Recessing Depth (in): $6^{11}/_{16}$

Light Distribution: Downlight Weight (kg): 0.705

Weight (lbs): 1.55 Fixture Finish: SSR / BKV / CWI / CRY / HAB / LAG / UFT / ITA / RUA / RUR / MIC / FTG / MYG / TWT / LOD / PUS / FRO / FUP / KIA / POP / BLS / SPG / MEY / GOH / GUM / CHC / COM / ABZ / JAG / OBR / MOS / ROR

Fixture Material: Aluminum Die Cast

Cut-out Measurements: 120mm / 4 3/4" x 120mm / 4 3/4"

Upon Request: Unique Ceiling Thickness

ELECTRICAL

Lamp Type: LED (Zhaga Standard) Input Wattage (W): 15.5 Total Output Wattage (W): 14.5

Dimming: Tri-Mode (Non-Dimming and Phase Dimming (120Vac only) and 0-10V Dimming)

Driver Included: No

Driver Location: Recessed Housing

Driver Type: Constant Current - Universal

Driver Class: Class 2 Housing: See components

Input Voltage (V): 120 - 277

Constant Current (MA): 500

LED

Number of LEDs: 1

Color Temperature (°K): 2700 / 3000 / 3500 / 4000

Max. Delivered Lumen (lm): 940 / 980 / 1029 / 1050 Nominal Lumen (lm): 1386 / 1438 / 1511 / 1542

CRI: >90 CRI

Efficiency (%): 87.9 / 88.4 / 87.9

Lamp Life (hrs): 50000

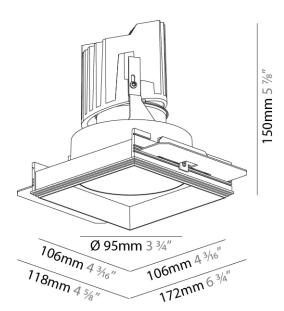
Upon Request: RGB-W Tunable White Special Color Temperature Special LED

OPTICAL

Reflector°: 20 / 40 / 60

Upon Request: Special Beam Angles







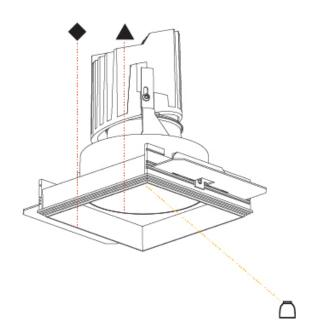


Page 1/6



A35218-

PROJECT		
TYPE		
SPECIFIER		
QUANTITY		
DATE		







A35532	-	-	-	-
base number	Finishes (Diamond)	Finishes (Triangle)	Ceiling	Reflector

1.To build a product code in our configurator select the specify button on the base model # product page

2. To build a manual product code on this datasheet choose from the options listed below in blue font and add the suffix to the base model #

GENERAL

Series: Bioniq	
Subseries: Bioniq Square Deep	
Brand: Prolicht	
Division: Architectural	
Mounting Type: Trimless	
Mounting Location: Ceiling	
Subcategory: Downlight	

Mounting Type: Trimless
Mounting Location: Ceiling
Subcategory: Downlight
PHYSICAL
Diameter (mm): 95
Diameter (in): 3 ³ / ₄
Length (mm): 106
Length (in): $4\frac{3}{16}$
Width (mm): 106
Width (in): 4 ³ / ₁₆
Height (mm): 150
Height (in): $5\frac{7}{8}$
Ceiling Thickness (mm): 10 / 12.5 / 15 / 25
Ceiling Thickness (in): 3/8 or 1/2 or 9/16 or 1
Min. Recessing Depth (mm): 170
Min. Recessing Depth (in): 6 11/16
Light Distribution: Downlight
Weight (kg): 0.688
Weight (lbs): 1.52

Fixture Finish: SSR / BKV / CWI / CRY / HAB / LAG / UFT / ITA / RUA / RUR / MIC / FTG / MYG / TWT / LOD / PUS / FRO / FUP / KIA / POP / BLS / SPG / MEY / GOH / GUM / CHC / COM / ABZ / JAG / OBR / MOS / ROR

Fixture Material: Aluminum Die Cast

Cut-out Measurements: 120mm / 4 3/4" x 120mm / 4 3/4"

Upon Request: Unique Ceiling Thickness

ELECTRICAL Lamp Type: LED (7haga Standard)

Lamp Type: LED (Znaga Standard)
Input Wattage (W): 16.5
Total Output Wattage (W): 14.7
Dimming: Dali Dimming
Driver Included: No
Driver Location: Recessed Housing
Driver Type: Constant Current - 120Vac
Driver Class: Class 2
Housing: See Components
Input Voltage (V): 120
Constant Current (MA): 350
LED
Number of LEDs: 1

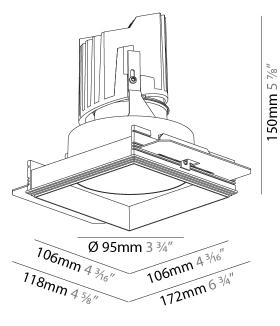
Input Voltage (V): 120 Constant Current (MA): 350 LED Number of LEDs: 1 Color Temperature (°K): Warm Dim Max. Delivered Lumen (lm): 770 Nominal Lumen (lm): 1140 CRI: >90 CRI Lamp Life (hrs): 50000 Upon Request: RGB-W Tunable White Special Color Temperature Special LED	Housing: See Components
Number of LEDs: 1 Color Temperature (°K): Warm Dim Max. Delivered Lumen (lm): 770 Nominal Lumen (lm): 1140 CRI: >90 CRI Lamp Life (hrs): 50000 Upon Request: RGB-W Tunable White Special Color Temperature	Input Voltage (V): 120
Number of LEDs: 1 Color Temperature (°K): Warm Dim Max. Delivered Lumen (lm): 770 Nominal Lumen (lm): 1140 CRI: >90 CRI Lamp Life (hrs): 50000 Upon Request: RGB-W Tunable White Special Color Temperature	Constant Current (MA): 350
Color Temperature (°K): Warm Dim Max. Delivered Lumen (lm): 770 Nominal Lumen (lm): 1140 CRI: >90 CRI Lamp Life (hrs): 50000 Upon Request: RGB-W Tunable White Special Color Temperature	LED
Max. Delivered Lumen (lm): 770 Nominal Lumen (lm): 1140 CRI: >90 CRI Lamp Life (hrs): 50000 Upon Request: RGB-W Tunable White Special Color Temperature	Number of LEDs: 1
Nominal Lumen (lm): 1140 CRI: >90 CRI Lamp Life (hrs): 50000 Upon Request: RGB-W Tunable White Special Color Temperature	Color Temperature (°K): Warm Dim
CRI: >90 CRI Lamp Life (hrs): 50000 Upon Request: RGB-W Tunable White Special Color Temperature	Max. Delivered Lumen (lm): 770
Lamp Life (hrs): 50000 Upon Request: RGB-W Tunable White Special Color Temperature	Nominal Lumen (lm): 1140
Upon Request: RGB-W Tunable White Special Color Temperature	CRI: >90 CRI
· · ·	Lamp Life (hrs): 50000
	·

OPTICAL

Reflector°: 20 / 40 / 60

Upon Request: Special Beam Angles





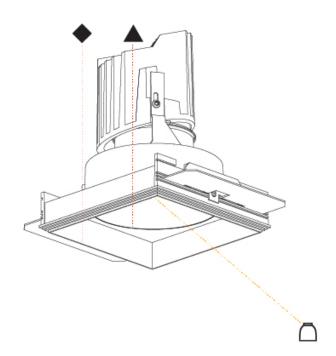


Page 3/6



A35532-

PROJECT	
TYPE	
SPECIFIER	
QUANTITY	
DATE	







BIONIQ

PROJECT	
TYPE	
SPECIFIER	
QUANTITY	
DATE	

Fixture Finish



Digital: Not all screens are calibrated the same, and therefore, colors will appear differently betwee Physical: When texture is involved, there will be variations in color, character and tone within a pro



and between product families.



BIONIQ

LEGEND

100		_		-	
<u></u>	floor-mounted	¥	pivotable	⊛	special LED (upon request) RGB, RGBW, tunable, gold+, meat+, art+, fashion+
7	wall and ceiling: recessed and surface mounted	C	rotating	0	warm dim / natural dimming LED
\uparrow	ceiling-mounted and wall-mounted	Œ	illuminate tilted	0	rechargeable battery powered
\rightarrow	wall-mounted	I	color of suspension cable	in the second	fixture with natural vivid LED (upon request)
Y	omni-directional light distribution	↓	length of suspension cable	CRI	color rendering index
À	direct light distribution	Δ	reflector degree selection	℃ K)	color temperature
X	direct/indirect light distribution	s s	super spot	(Z)	lumen (luminous flux)
Y	indirect light distribution	*	lens	₩	efficacy (lumens per watt)
	asymmetric light distribution	8	lens pack	UGR	Unified Glare Rating (UGR) range from 5-40
$\overline{\Lambda}$	aura light distribution	0	shine ring	€	marine grade (AISI 316 stainless steel)
R	round wall or ceiling cut-out	0	integrated shine ring with diffuser	3	walk on
ZŢ	square wall or ceiling cut-out		free individual colors 01-29	②	drive on
4	the supplied jig specifies the cutout dimensions	Ĉ	individual colors: 00 (free of charge), 01-25 (extra charge)	DSC	Dark Sky Compliance
□ ←,→	minimum distance (meters) lamp - object	♦	luminaire part to be colored (F1)	Ġ	Americans with Disabilities Act (less than 4" off the wall located between 27"-84" from floor)
主	recessed depth		luminaire part to be colored (F2)		lamp protected against explosion
1	ceiling thickness in mm	•	luminaire part to be colored (F3)		blown glass using traditional methods by master glass blower
1	ceiling thickness selection		luminaire part to be colored (F4)		acoustic material
	dimmable DP (phase), DV (0-10V), DD (dali), DS (step-dim)	•	luminaire part to be colored (F5)		protection class I, protection insulation
<u>جم</u>	included or excluded LED driver/transformer/ control gear	•	color of 3-circuit adaptor		protection class II, protection insulation
४	separately switchable	\odot	indirect diffuser		ETL Certified to UL and CSA Standards
9	sensor	0	direct diffuser	c (U) us	UL Certified to UL and CSA Standards
	remote control	1	ball-proof (upon request)	® :	CSA Certified to UL and CSA Standards
9	available upon request	0	accessory	Z	Certified for North American Standards

IP RATING

IP20	protected against ingress of solid bodies greater than 12.5mm (finger)
IP33	protected against ingress of solid bodies greater than 2.5mm protected against sprays of water up to 60 degrees from the vertical (rain)
IP40	protected against ingress of solid bodies greater than 1mm (wire) no protection against the ingress of moisture
IP43	protected against ingress of solid bodies greater than 1mm (wire) protected against sprays of water up to 60 degrees from the vertical (rain)
IP44	protected against ingress of solid bodies greater than 1mm (wire) protected against water splashed from all directions
IP54	protected against limited ingress of dust (wet rooms/covered outdoor areas) protected against water splashed from all directions
IP65	protected against ingress of dust protected against jets of water
IP66	protected against ingress of dust protected against powerful jets of water or heavy seas
IP67	protected against ingress of dust protected against immersion of water between 15cm - 1m for 30 minutes
IP68	protected against ingress of dust protected against immersion of water under pressure for long periods

IK RATING

above the surface)

IK02	protected against 0.2 joules impact (equivalent to 0.25kg mass dropped from 80mm above the surface)
ІКОЗ	protected against 0.35 joules impact (equivalent to 0.25kg mass dropped from 140mm above the surface)
IK04	protected against 0.5 joules impact (equivalent to 0.25kg mass dropped from 200mm above the surface)
IK05	protected against 0.7 joules impact (equivalent to 0.25kg mass dropped from 280mm above the surface)
1K06	protected against 1 joules impact (equivalent to 0.25kg mass dropped from 400mm above the surface)
IK07	protected against 2 joules impact (equivalent to 0.5kg mass dropped from 400mm above the surface) $$
IKOB	protected against 5 joules impact (equivalent to 1.7kg mass dropped from 300mm above the surface)
IK09	protected against 10 joules impact (equivalent to 5.0kg mass dropped from 200mm above the surface)

protected against 20 joules impact (equivalent to 5.0kg mass dropped from 400mm above the surface)

protected against 0.14 joules impact (equivalent to 0.25kg mass dropped from 56mm